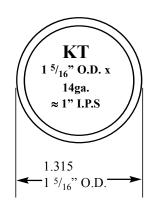
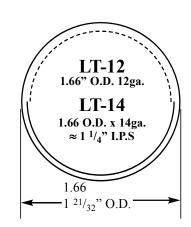
## Railex Tubing Sizes









Flange Clamp

	Size
G1	G/GT
K1	K/KT

For fastening suspensions to ceiling, brace pipes to wall or uprights to floor. Simply insert pipe and tighten non-slip nut. Provides sturdy support not possible with other flanges. Holes on 3 1/4" centers.



Flange & Nipple

(2 Hole)	Size
K6D	K/KT
L6D	L/LT
M6D	M/MT
Q6D	Q/QT
S6D	$\mathbf{S}$

Two hole mounting for use as upright base plate. One piece weldment. Holes on 3 ½" centers.



Flange & Nipple

(1 Hole)	Size
K8D	K/KT
L8D	L/LT
M8D	M/MT
Q8D	Q/QT

Single Center hole mounting for use as upright base plate. Uses FA5015 anchor for concrete floors or FL3110 lag bolt for wood floors. One piece weldment.



Strap

	Size
<b>G9</b>	G/GT
K9	K/KT
L9	L/LT
<b>M9</b>	M/MT

**Heavy Duty** for strapping headers and braces to beams, trusses, angles, other structures.



89-02 Atlantic Avenue, Ozone Park, NY 11416 + Tel: (718) 845.5454 ~ Fax: (718) 738.1020

# **SYSTEM 200 Continuous Speed Rail**

### Rail Supports

### **Rail Support**

Size
G2 G/GT Suspension, GT/KT Rail

For supporting rails from suspension pipes. Simply slip over suspension and tighten non-slip nut. Rails are fastened with self-tapping screws. G/GT, K/KT rail.

Included pinning hole for added safety.



## Close Rail Support

For fastening directly to beams, angles, channels, door jambs, etc. Rails are fastened with self-tapping screws. G/GT or K/KT rails. Two mounting holes on 2" centers.

3/8" Diameter, Width 2 1/2"

Optional:

Single center hole 3/8".



### **Brace and Cross Clamps**



### **Steel Brace Clamp-3**

(3 Way)

	Si	ize	Pipe Size	
Part No.	X	Y	I.P.S	
G3	G	G	3/4" X 3/4"	
K3	K	K	1" x 1"	
L3	L	L	1 1/4" x 1 1/4"	
KG3	K	G	1" x 3/4"	
LG3	L	G	1 1/4" x 3/4"	
LK3	L	K	1 1/4" x 1"	
KG3	G	K	3/4" x 1"	

For bracing, supporting upright, headers, suspensions, or braces. Made in two halves that clamp around pipe or tubing. Bolts and non-slip nuts are furnished.



# Header Rail Support 2UB2

For bolting directly to horizontal L/LT header. Furnished with U-bolt and nuts.




### **Steel Cross Brace Clamp**

**X-S** (4 Way)

Size	Pipe Size
XxY	I.P.S
GxG	3/4" X 3/4"
KxK	1" x 1"
LxL	1 1/4" x 1 1/4"
G x K	3/4" x 1"
G x L	3/4" x 1"1/4"
K x L	1" x 1"1/4"
	XxY GxG KxK LxL GxK GxL

For bracing, supporting upright, headers, suspensions, or braces. Both pipes go straight through and therefore do not have to be cut at clamp. Bolts and non-slip nuts are furnished.



# Part No. X Y I.P.S GGX-M G G 3/4" x 3/4" KGX-M K G 1" x 3/4" KKX-M K K 1" x 1" LLX-M L L 1 1/4" x 1 1/4"

Pipe Size

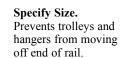
# Malleable Style Cross Brace Clamps - X-M For bracing, supporting of upright, headers, suspensions or

Made in two halves that clamp around pipe or tubing. Bolts and non-slip nuts are furnished. Malleable iron or steel construction with a zinc plated finish.

Lines intersect. "X" goes straight through. "Y" is cut.

Inserts

### Rail End Stop - RE





#### .. ..

For connecting rails and headers internally.



Sizes LT-14ga. LT-12ga.





89-02 Atlantic Avenue, Ozone Park, NY 11416 + Tel: (718) 845.5454 ~ Fax: (718) 738.1020

2

# TROLLEY COMPONENTS for Greenhouse



### **RT510**

250 lb. capacity Spool Diameter 1.187" Case Hardened Arm Steel Head Zinc Plated

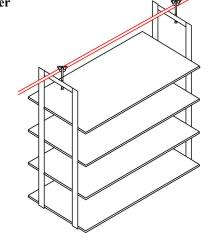


+ Shielded double row ball bearings, pre-lubricated, 4 spools (8 bearings) per trolley

Thrust washers on trolley bar + 1 <sup>5</sup>/<sub>16</sub>" Plated Load Bar
 Stock Lengths: 24", 30", 36", center/center



RTP 513 Head with 2 Steel Spools Riveted Axle



**RT400** 

Transport Cart Adjustable Multi-shelf Design Sturdy Construction Includes RTP513 Trolley Head

### **Master Switch - 2MS2**







For a complete view of Trolley Rail components request catalog for system 200 access our website at www.RailexCorp.com or contact us at Railex@RailexCorp.com

Sales: Bill@railexcorp.com Customer Service: Maureen@railexcorp.com



89-02 Atlantic Ave., Ozone Park, NY 11416 Tel: (718) 845.5454 ~ Fax: (718) 738.1020



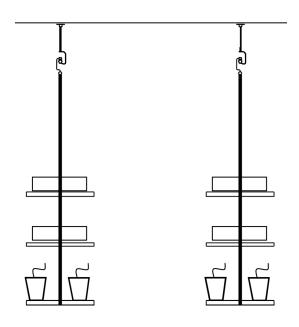
89-02 Atlantic Avenue, Ozone Park, New York 11416
Tel: (718) 845-5454 **Fax:** (718) 738-1020
RAILEX@RAILEXCORP.COM
WWW.RAILEXCORP.COM

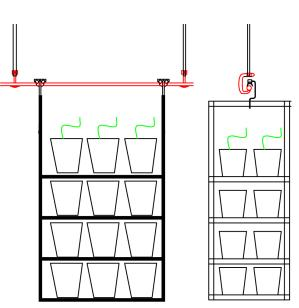
# **GREENHOUSE APPLICATION**

**RAIL & TROLLEY SYSTEM ~ RAILEX SYSTEM 200** 









©2017 RAILEX CORP.